## HIGH PRESSURE CLEANERS





## APPLICATIONS



Agriculturist



Food & Beverage Cleaning



Transportation & Logistics



Factory Cleaning



## STANDOUT FEATURES



JW<sup>®</sup> Enhanced Italian triplex plunger pump running at 1450RPM delivers more performance and longer life.



Seamless & sealed 12L on-board bypass water cooling tank for added pump protection.



Maintenance free low speed, electric motor, air cooled and protected with thermal cut-out.



Quality assured **low 24v** electrical control box & **emergency stop** or increased safety.

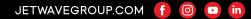


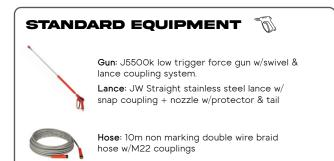
Jetwave Safety System<sup>™</sup> (JSS) safety valve to prevent over pressurisation.



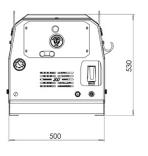
DTS<sup>™</sup> Delayed Timer Stop electronic control for overall unit protection.

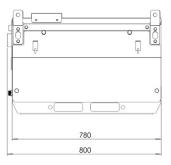






## DIMENSIONS





| TECHNICAL DATA 0:00            |  |
|--------------------------------|--|
| Product Code                   | CW3000-15ELG2  |
| Pressure / Flow Rate           | 3000 PSI (200 BAR) / 15 L/PM (900 L/PH) / 4 GPM  |
| Max Water Inlet Temp           | 50°C / 122°F   |
| Class (ASNZS: 4223)            | Class A (4,200 Bar/Litres)   |
| Usage Frequency                | Industrial: Continuous   |
| Nozzle Size                    | 045  |
| Frame Structure                | CNC Modular galvanised steel chassis plus satin powder coat finish and stainless steel cover |
| MOTOR FEATURES 🛒               |  |
| Motor / Power                  | Induction / 5.5kW / 3 Phase / 415v / 50Hz / 32A  |
| Cable Length / Control         | 8M / Delayed Timer Stop DTS™   |
| HYDRAULIC FEATURI              | es 🖑   |
| Pump / Head / Pistons          | JW <sup>®</sup> Italian Triplex Plunger / Brass / Ceramic                                    |
| Motor Pump Coupling / Pump RPM | Soft Coupling Drive / 1450RPM  |
| Unloader Valve                 | Independent - Adjustable   |
| Safety Valve                   | Yes  |
| DIMENSIONS & WEIG              | HT 🗊   |
| Machine Dimensions / Weight    | 770mm(L) x 665mm(W) x 880mm(H) / 140KG (approx.)   |
| WARRANTY(S) 🕢                  |  |
| Unit / Pump Warranty*          | 2 Years  |
| Motor Warranty*                | 2 Years  |
| OPTIONAL ACCESSO               | RIES   |
| 30m Hose Reel w/30m hose       | 1060CMPL-HYG2  |
| JW Pro Turbo Head              | JWA303.  |
| JW Bypass Pro Foam             | PROFOAM  |

Copyright © 2024 Jetwave® Group Pty Ltd. All Rights Reserved.

The manufacturer reserves the right to modify design features and technical facts without notice; due to our principals of continuous improvement. \*Coverage against defects in material and workmanship (refer to Jetwave's and component partners T&Cs).

V4.0 07/24





